### SEC FORM 17-C

#### CURRENT REPORT UNDER SECTION 17 OF THE SECURITIES REGULATION CODE AND SRC RULE 17.2(c) THEREUNDER

1. Date of Report (Da	ate of earliest event reported)				
Nov 10, 2014					
2. SEC Identification	Number				
142312					
3. BIR Tax Identification No.					
000-083-856-000	000-083-856-000				
4. Exact name of issu	4. Exact name of issuer as specified in its charter				
GINEBRA SAN M	/IGUEL INC.				
5. Province, country	or other jurisdiction of incorporation				
Philippines					
6. Industry Classifica	tion Code(SEC Use Only)				
Mandaluyong Cit Postal Code 1550	s, San Miguel Properties Centre, St. Francis Street, Ortigas Center,				
(632) 841-5100	number, including area code				
( )	rmer address, if changed since last report				
N/A					
10. Securities registe	red pursuant to Sections 8 and 12 of the SRC or Sections 4 and 8 of the RSA				
Title of Each Class	Number of Shares of Common Stock Outstanding and Amount of Debt Outstanding				
Common Stock	290,075,941				
Preferred Stock	32,786,885				
	numbers reported herein				
Item 9. Other Eve	ents				

The Exchange does not warrant and holds no responsibility for the veracity of the facts and representations contained in all corporate disclosures, including financial reports. All data contained herein are prepared and submitted by the disclosing party to the Exchange, and are disseminated solely for purposes of information. Any questions on the data contained herein should be addressed directly to the Corporate Information Officer of the disclosing party.



### Ginebra San Miguel, Inc. GSMI

#### PSE Disclosure Form 4-30 - Material Information/Transactions References: SRC Rule 17 (SEC Form 17-C) and Sections 4.1 and 4.4 of the Revised Disclosure Rules

Subject of the Disclosure

Presentation Materials for Investors' Briefing

Background/Description of the Disclosure

Combined Investors' Briefing on the Companies' 2014 September – YTD Results of Ginebra San Miguel Inc., San Miguel Corporation, San Miguel Brewery Inc., San Miguel Pure Foods Company, Inc. and Petron Corporation

**Other Relevant Information** 

Please see attached presentation materials

Filed on behalf by:

Name	Conchita Jamora
Designation	General Counsel and Assistant Corporate Secretary



November 10, 2014

#### The Philippine Stock Exchange, Inc.

Disclosure Department 3<sup>rd</sup> Floor, Philippine Stock Exchange Plaza Ayala Triangle, Ayala Avenue Makati City

> Attention: Ms. Janet A. Encarnacion Head – Disclosure Department

Gentlemen:

Attached are the materials for the combined Investors' Briefing on the Companies' 2014 September – YTD Results of Ginebra San Miguel Inc., San Miguel Corporation, San Miguel Brewery Inc., San Miguel Pure Foods Company, Inc. and Petron Corporation.

Very truly yours,

Conchita P. Jamora Assistant Corporate Secretary





### INVESTORS' BRIEFING SEPTEMBER – YTD 2014 RESULTS










### **SEPTEMBER - YTD**

	IN BILLIONS OF PESOS	2014	<b>2013</b>	CHANGE
	NET SALES	598.7	543.6	10%
	INCOME FROM OPERATIONS	46.7	46.0	2%
	NET INCOME BEFORE NON- CONTROLLING INTERESTS	23.2	17.7	31%
	NET INCOME ATTRIBUTABLE TO THE EQUITY HOLDERS OF THE PARENT COMPANY	13.2	7.5	74%
	EBITDA	67.2	62.4	8%

# SAN MIGUEL BREWERY

### **SEPTEMBER - YTD**



IN MILLION PESOS	2014	2013	CHANGE
NET SALES	56,283	53,624	5%
INCOME FROM OPERATIONS	15,270	15,371	-1%
VOLUME (MIL CASES)	152.6	147.6	3%



INC.

# **GINEBRA** SAN MIGUEL INC.

#### **SEPTEMBER - YTD**

IN MILLION PESOS	2014	<b>2013</b>	CHANGE
NET SALES	10,628	9,911	7%
INCOME FROM OPERATIONS	124	(869)	114%
VOLUME (MIL CASES)	15.0	14.7	2%
		-     -	

SAN MIGUEL



## SAN MIGUEL

# PURE FOODS CO. INC.

### **SEPTEMBER-YTD**

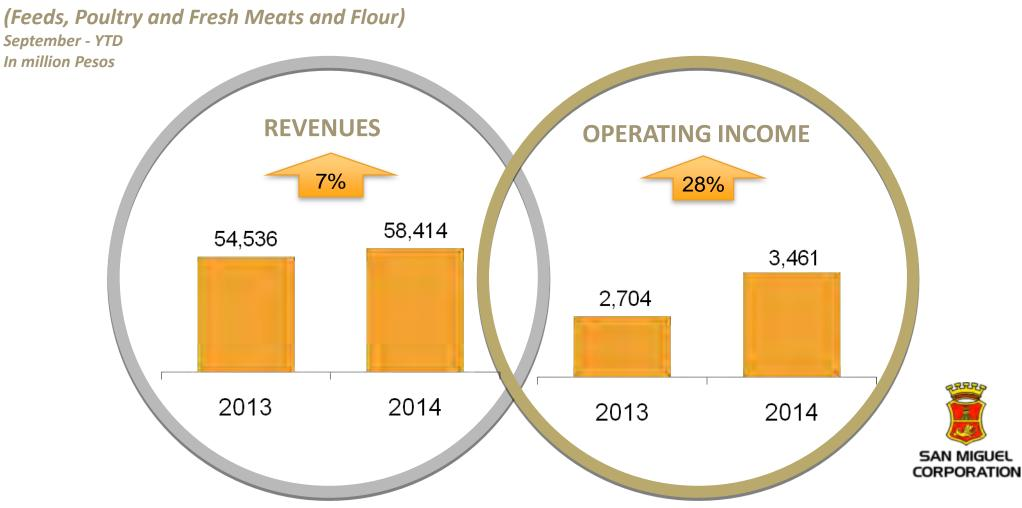


IN MILLION PESOS	2014	2013	CHANGE
NET SALES	74,415	71,413	4%
INCOME FROM OPERATIONS	4,327	3,667	18%
		:	

CORPORATION

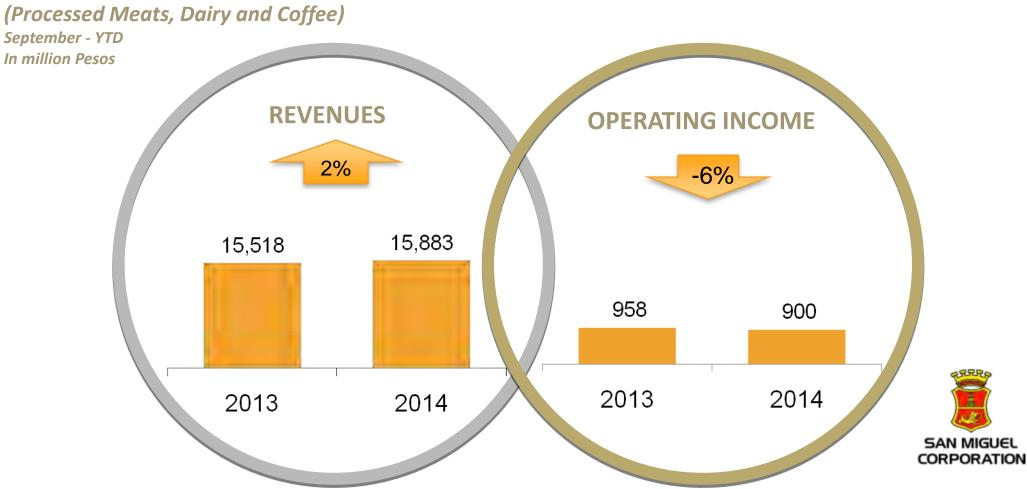
# SAN MIGUELPURE FOODSCO. INC.

#### **AGRO & MILLING BUSINESSES**



# SAN MIGUELPURE FOODSCO. INC.

#### **BRANDED VALUE-ADDED BUSINESSES**



# SAN MIGUEL YAMAMURA

## PACKAGING CORP.



### **SEPTEMBER-YTD**

IN MILLION PESOS	2014	2013	CHANGE
NET SALES	17,264	17,714	-3%
INCOME FROM OPERATIONS	1,576	1,485	6%



# SMC GLOBAL POWER

#### **SEPTEMBER-YTD**



IN MILLION PESOS	2014	2013	CHANGE
NET SALES	65,516	55,060	19%
INCOME FROM OPERATIONS	21,877	15,765	39%
OFFTAKE VOLUME ( <sup>'</sup> 000 GWH)	13.0	12.5	4%



# SMC GLOBAL POWER



### LIMAY 2x150 MW POWER PLANT

### **On-going construction**



# SMC GLOBAL POWER



MALITA 2x150 MW POWER PLANT

### **On-going construction**





### **SEPTEMBER-YTD**



IN MILLION PESOS	2014	2013	CHANGE
NET SALES	379,540	335 <i>,</i> 933	13%
INCOME FROM OPERATIONS	6,903	9,515	-27%
VOLUME (million barrels)	64.7	60.2	7%



### PETRON CORP.



RMP2

### On-going commissioning and production ramp-up



### PETRON CORP.



### PETRON CORP.

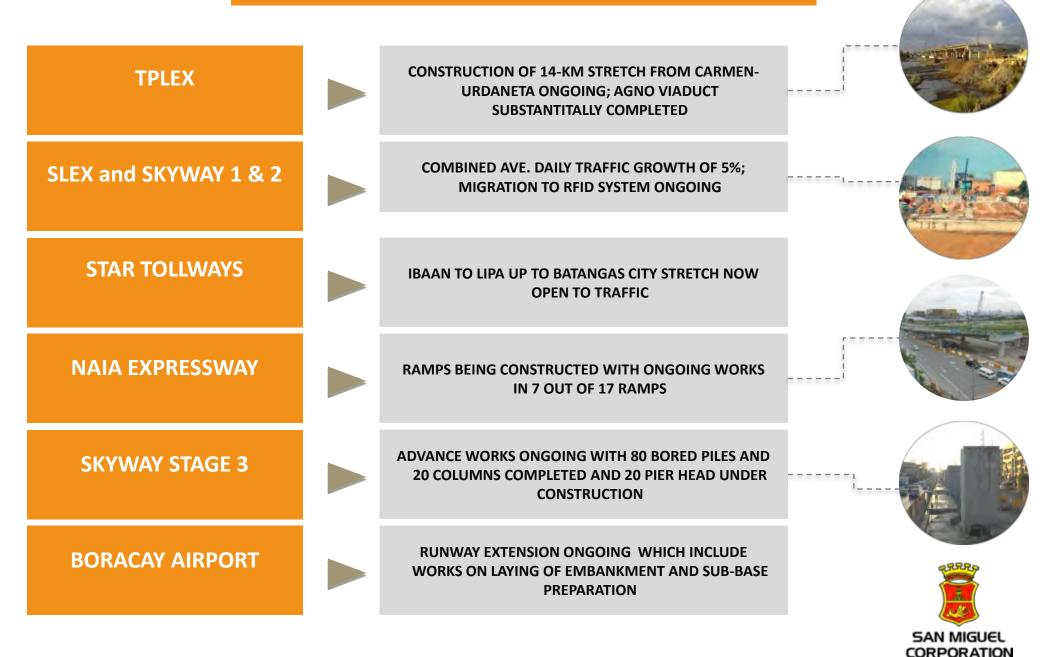
### **PETRON PREFERRED SHARES OFFERING**



- Offer size of P7B with oversubscription of P3B
- Price at P1,000 per share
- Series 2A 5 years with 6.3% dividend rate
- Series 2B 7 years with 6.8583%
  dividend rate
- Listed in PSE November 3



### INFRASTRUCTURE





### FINANCIAL

## POSITION

AS OF SEPTEMBER 30, 2014

### TOTAL ASSETS: P1,231 B

**CASH: P238 B** 

INTEREST-BEARING DEBT: P461 B

CURRENT RATIO: 1.60X

DEBT-TO-EQUITY: 2.19X

INTEREST-BEARING-DEBT-TO-EQUITY: 1.19X

NET-DEBT-TO-EBITDA: 2.50X



### **THANK YOU** PLEASE VISIT OUR WEBSITES:

